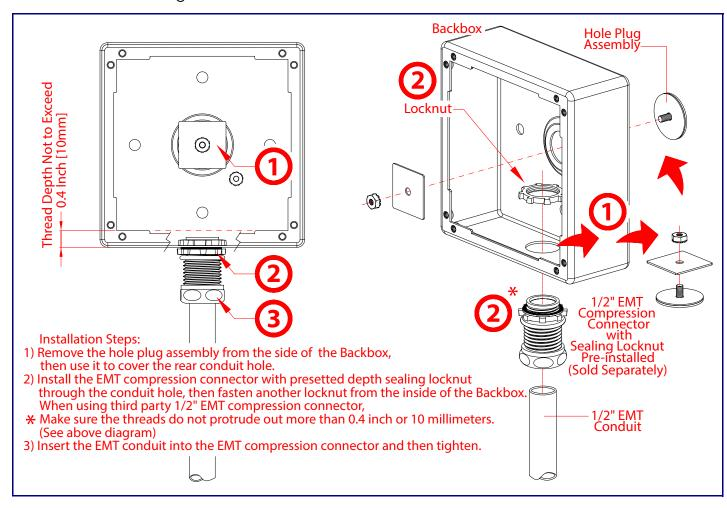
Side Conduit Mounting



Contacting CyberData

Phone: 831-373-2601

Corporate Headquarters

Sales: (831) 373-2601 ext. 334 CyberData Corporation Support: 831-373-2601 ext. 333 3 Justin Court

Support Website: http://support.cyberdata.net/ Monterey, CA 93940, USA

RMA Department: (831) 373-2601 ext. 136 RMA Email: RMA@CyberData.net

Fax: 831-373-4193 RMA Status: http://support.cyberdata.net/ http://www.cyberdata.net/ Warranty Information: http://support.cyberdata.net/



CyberData Installation Quick Reference

InformaCast Enabled RGB (Multi-Color) Strobe


011489



Parameter	Factory Default Setting
IP Addressing	DHCP
IP Address ^a	10.10.10.10
Web Access Username	admin
Web Access Password	admin
Subnet Mask ^a	255.0.0.0
Default Gateway ^a	10.0.0.1
<u> </u>	

a. Default if there is not a DHCP server present.

Typical System Installation

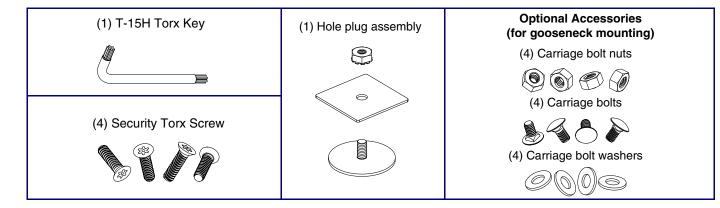


Getting Started

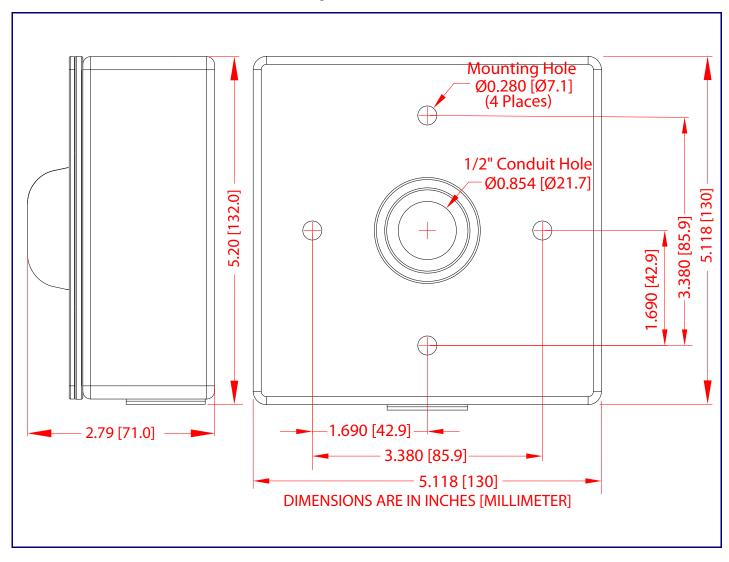
- Download the Operations Guide PDF file, from the InformaCast Enabled RGB (Multi-Color) Strobe product page at: https://www.cyberdata.net/products/011489
- · Create a plan for the locations of your InformaCast Enabled RGB (Multi-Color) Strobes.
- WARNING: This product should be installed by a licensed electrician according to all local electrical and building codes.
- . WARNING: To prevent injury, this apparatus must be securely attached to the floor/wall in accordance with the installation
- WARNING: The PoE connector is intended for intra-building connections only and does not route to the outside plant.
- WARNING: This enclosure is not rated for any AC voltages!

Parts

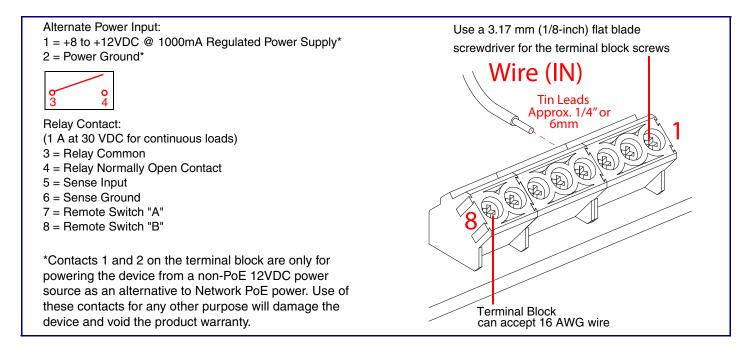
Quick Reference



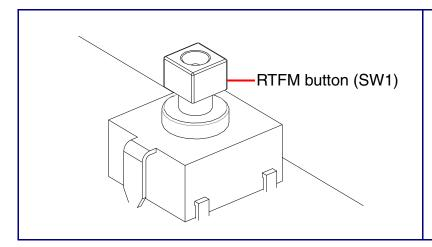
Dimensions and Rear View with Mounting Holes



Connections



RTFM Button



When the device is operational and linked to a network, you can use the Reset Test Function Management (RTFM) button (SW1) to restore the device to the factory default settings.

To restore the device to factory default settings:

 Press and hold the RTFM button for seven seconds, and then release the RTFM button.

Connecting and Sealing the Singlewire InformaCast RGB Strobe

